



Macaulay Salmon Hatchery Report

Board of Directors Meeting – December 2, 2023

Cost recovery at Amalga F/V Challenger

2023 Transport Season





Left: Chum tanker transfer to Boat Harbor Right: Chum boat transfer F/V San Juan

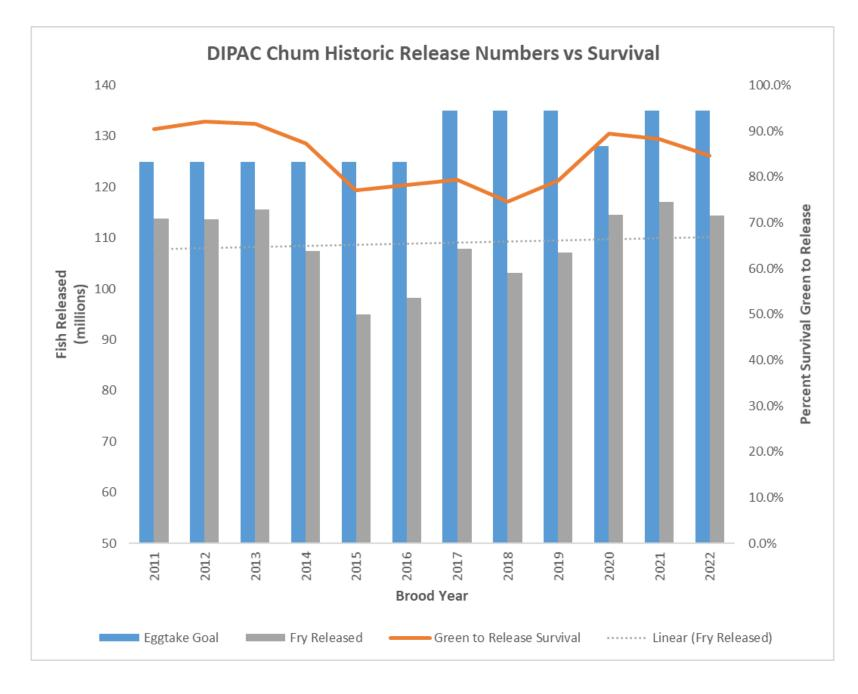
2023 Chum Releases





Release Site	Production Goal	Chum Released
MSH	12,000,000	11,732,000
Thane	24,000,000	22,295,000
Amalga Harbor	48,000,000	43,411,000
Boat Harbor	24,000,000	22,680,000
Limestone Inlet	15,000,000	14,320,000
Total	123,000,000	114,438,000

Left: Amalga Right: Limestone





Above: Picking Chum eggs

2023 Chinook Smolt Releases

Release Site	Production Goal	Chinook Released
Fish Creek	250,000	249,600
Lena Cove	250,000	199,900
MSH	250,000	217,800
Thane	250,000	106,700
Total	1,000,000	774,000







Photos: Smolt transfer to Thane

2023 Coho Smolt Releases

Release Site	Production Release Goal	Number of Coho Released
MSH	300,000	245,100
Thane	700,000	1,105,700
Total	1,000,000	1,350,800





Left: Thane Right: Net swaps

2023 Chum Eggtake

Total	Green Egg	Green Eggs
Broodstock	Goal	Taken
200,039	135,000,000	134,597,000





Left: Auto rinser loading Chum eggs

Right: Chum flowing into the eggtake room

2023 Chinook Eggtake

Location	Green Egg Goal	Green Eggs Taken
MSH	1,200,000	1,212,000
MCIF (NSRAA)	-	240,812
Total		1,452,812









Above: Loading eggs Left: Broodstock Middle: Sorting broodstock

Right: Male Chinook

2023 Coho Eggtake

Location	Green Egg Goal	Green Eggs	BKD Cull
MSH	1,200,000	131,200	55,000
Fish Creek	-	298,600	21,000
Total	1,200,000	429,800	76,000
	Current Inv	353,800	







Photos: Fish Creek remote eggtake

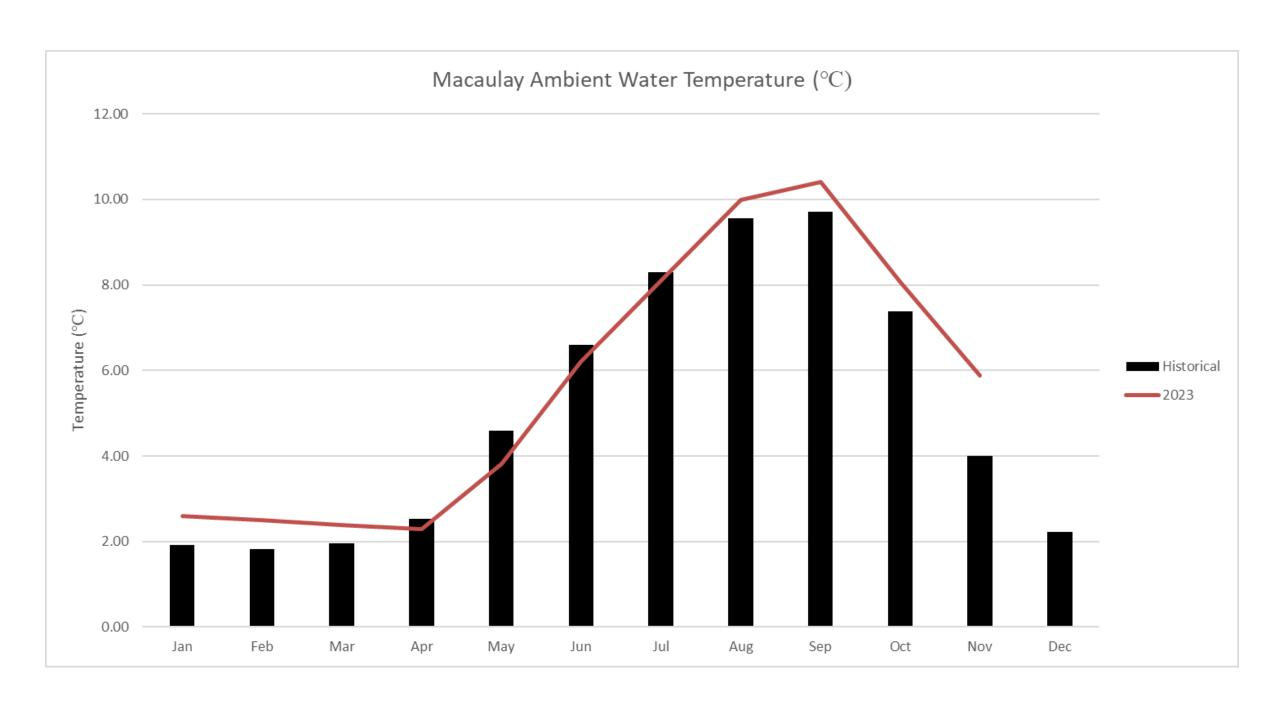


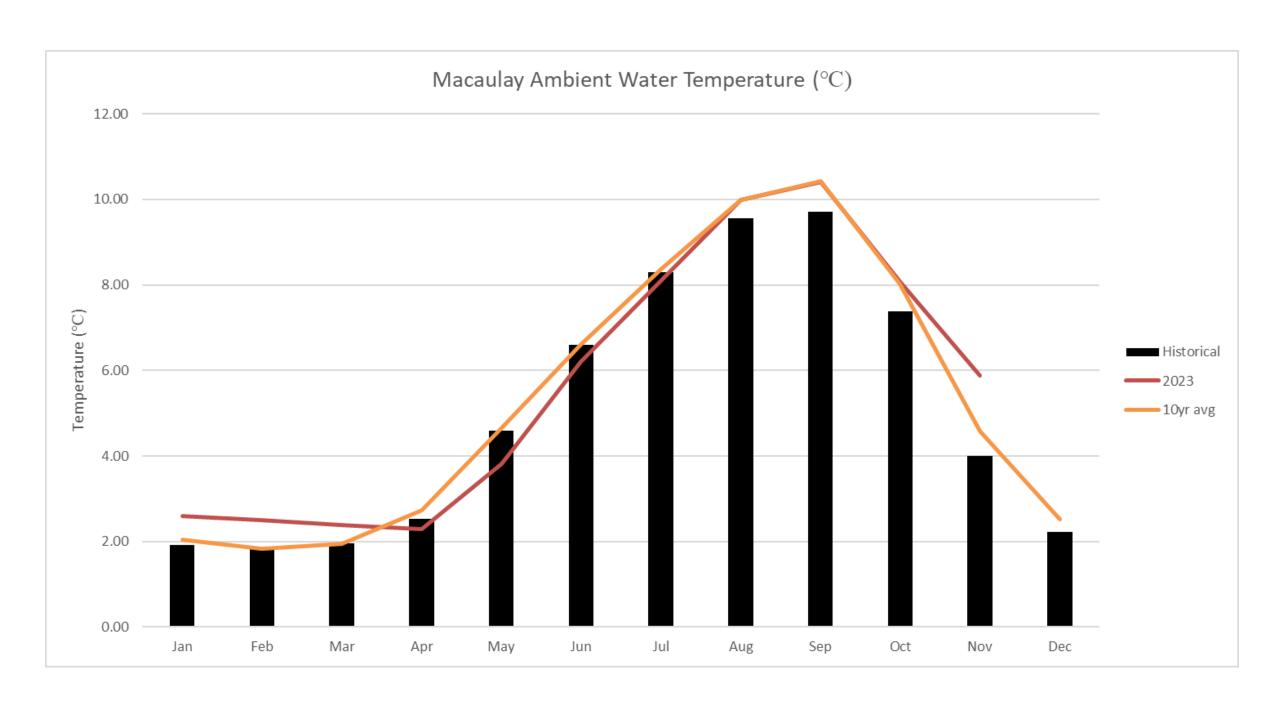












BY22 Chinook and Coho Rearing





Left: Crowding Coho

Right: Splitting Coho

Current Coho Inventory	1,290,000 @ 10.1g	
Smolt Release Goals		
MSH	300,000	
Thane	960,000	



Questions?



Photo: Boat Harbor